

Renewable and Alternative Energy in Louisiana

2009 Louisiana Oil and Gas: From SONRIS to Sunset

September 22, 2009



David E. Dismukes
Center for Energy Studies
Louisiana State University





Energy Security

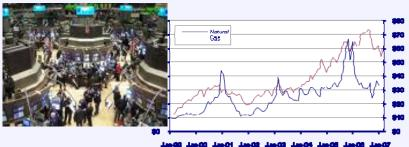
Energy Availability

Price volatility

Growth in other renewable fuel industries like like ethanol and biodiesel

Climate change







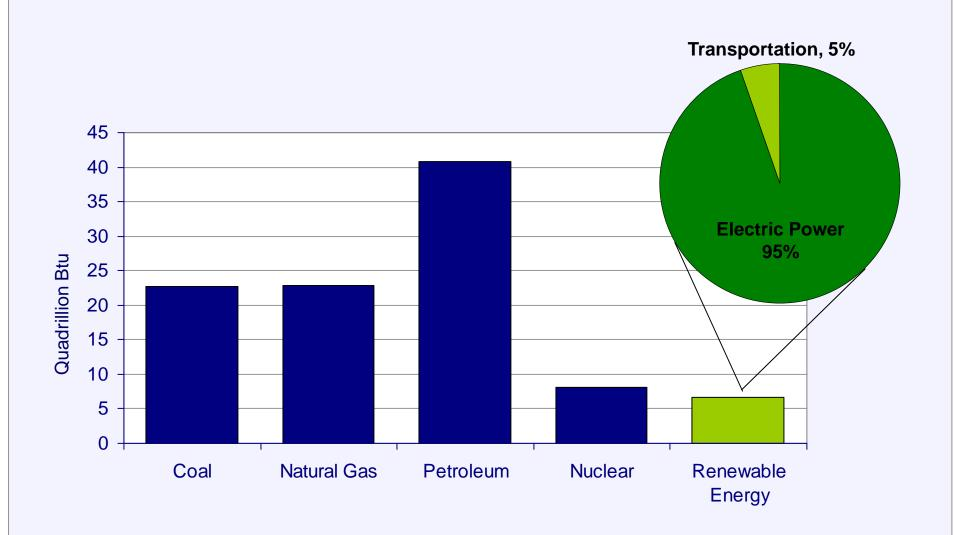




Overview of Alternative Energy Generation









Types of Alternative Energy Generation









Hydroelectric

Biomass / Biogas

Wave Energy





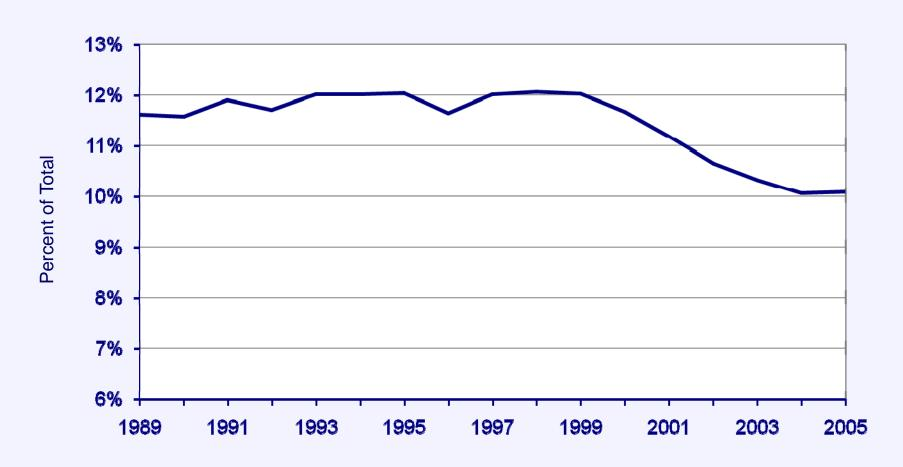


Geothermal

Wind

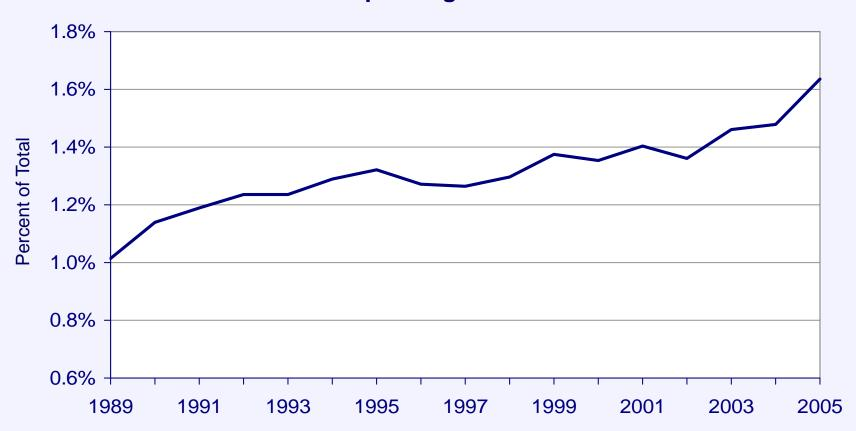


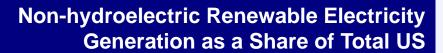
Renewable energy has fallen as a share of total U.S. power generation.





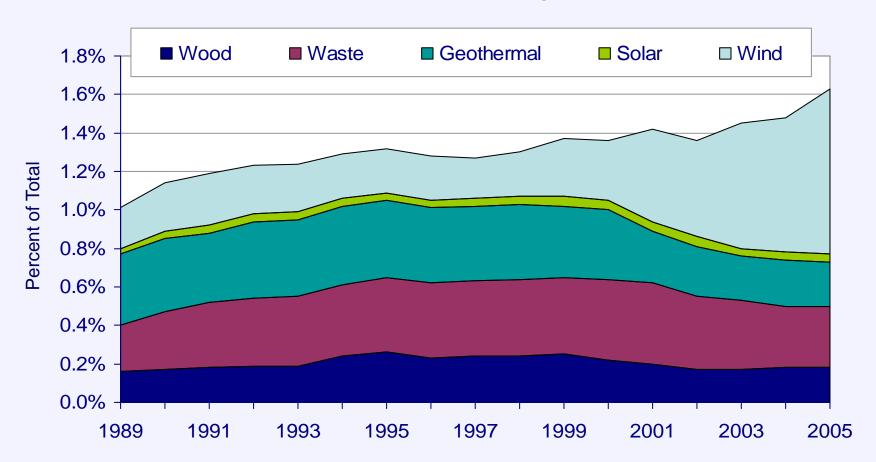
Non-hydroelectric renewable energy has increased as a share of total U.S. power generation.







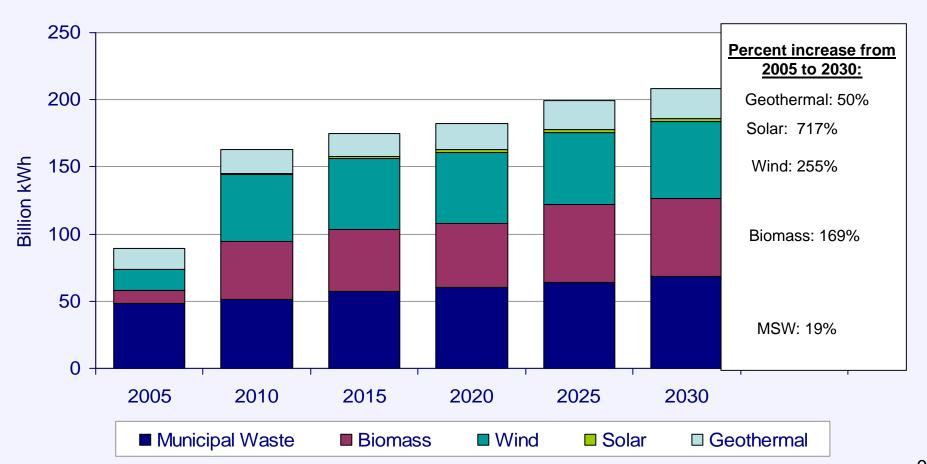
Wind energy is rapidly become the renewable energy resource of choice at the margin.







Alternative energy is expected to increase significantly in the next 25 years. Solar leads on percentage basis; wind leads on absolute basis.





Policy Mechanisms for Alternative Energy





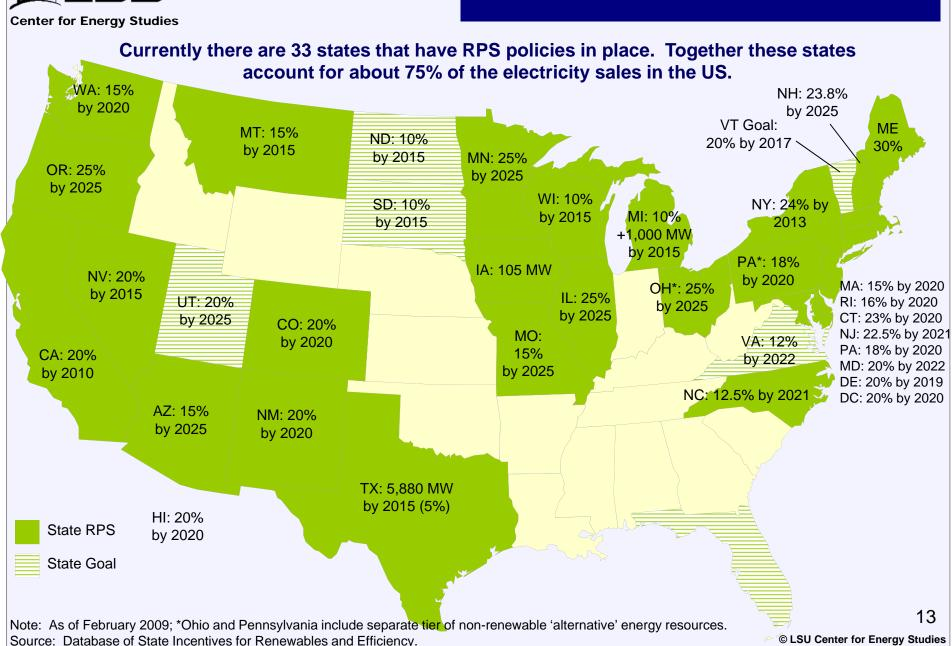
- Voluntary Markets for Alternative Energy: renewable energy attributes are now assigned property rights and can be traded.
- Power System Bypass: interesting getting off the grid.
- Federal Tax Credits: several statutes offering tax incentives.
- Renewable Portfolio Standards: state-level renewable generation mandates.



A renewable portfolio standard (RPS) is a state policy that requires electricity providers to obtain a minimum percentage of their power from renewable energy resources by a certain date.

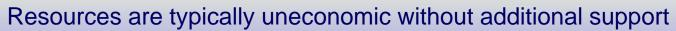


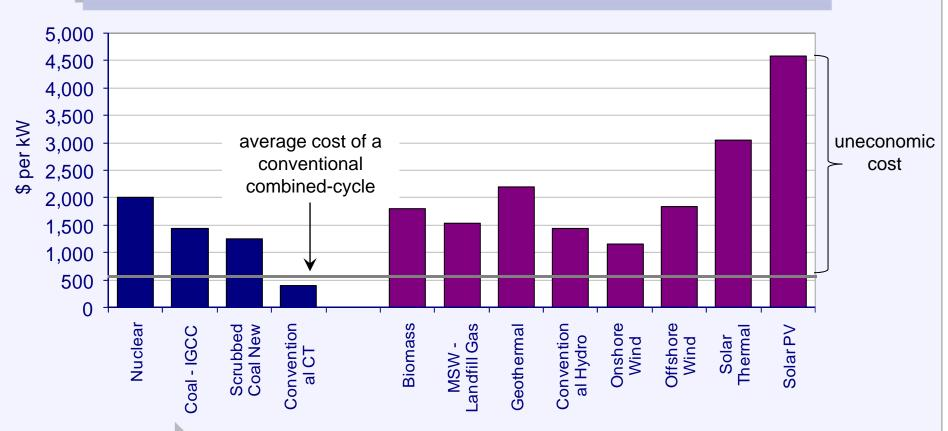
States with Renewable Portfolio Standards





Total Overnight Cost for New Plants





These differentials will have to be recovered from various funding sources



Current Federal Legislation (H.R. 2454) and Renewable Electricity Standard

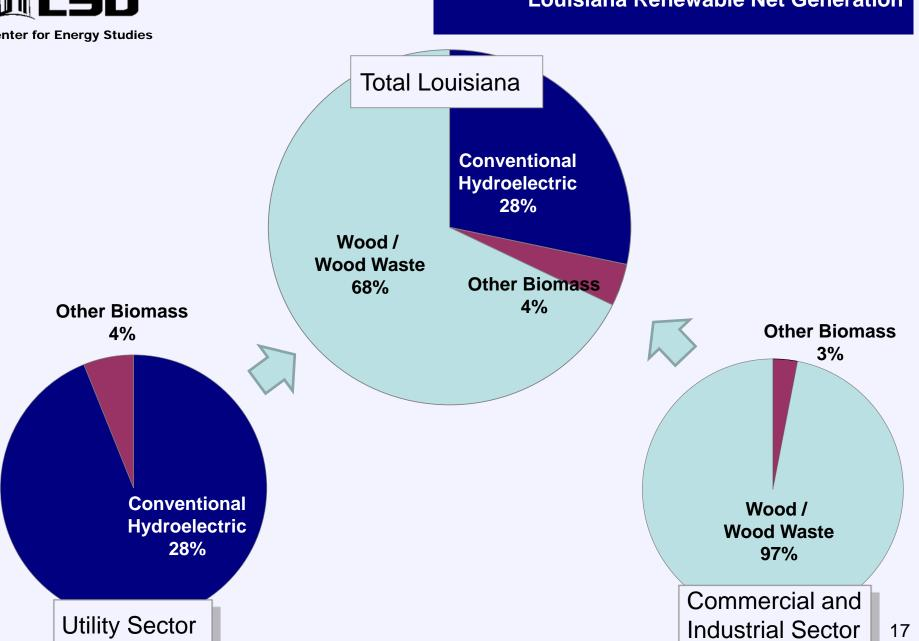
- New federal legislation, if approved, will requires retail electric suppliers (with sales >4 MWh) to meet a certain percentage of their load with electricity generated from renewable resources and electricity savings.
- The combined renewable electricity and electricity savings requirement begins at 6% in 2012 and gradually rises to 20% in 2020.
- Up to one quarter of the 20% requirement automatically may be met with electricity savings
- Defines renewable energy resources to include wind, biomass, solar, geothermal, certain hydropower projects, marine and hydrokinetic renewable energy, and biogas and biofuels derived exclusively from eligible biomass. Other qualifying energy resources include landfill gas, wastewater treatment gas, coal mine methane, and qualified waste-to-energy.
- Requires retail electric suppliers to submit Federal renewable electricity credits (REC) and electricity savings each year equal to the combined target for that year times the supplier's retail sales. (1 REC = 1 MWh)
- Retail electric suppliers may submit, in lieu of a renewable electricity credits and demonstrated electricity savings, an alternative compliance payment equal to \$25 per credit.



Current Louisiana Resources

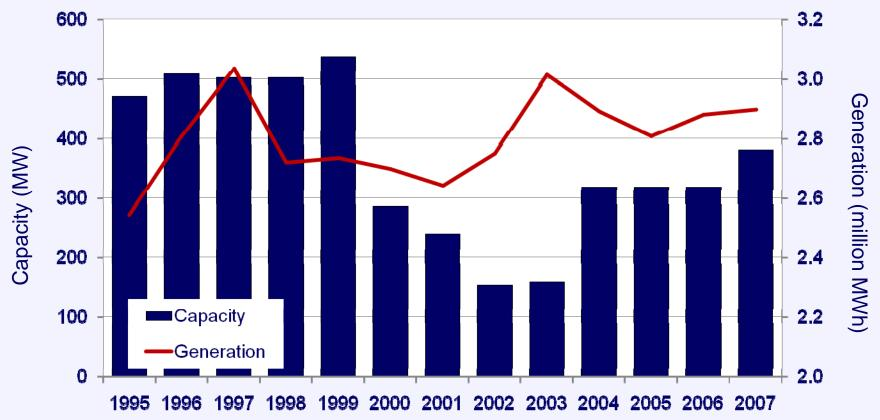


Louisiana Renewable Net Generation



Wood Generation Trends: Historic Louisiana Capacity and Generation

Since 2002, electric generation capacity from wood and wood-derived fuels in Louisiana has increased 148 percent. Generation increased 10 percent between 2002 and 2003; it has remained between 2.8 and 3 million MWh since.





1990

SIDNEY A. MURRAY, JR., HYDROELECTRIC STATION

In 1990, construction of the largest prefabricated power plant in the world, the Sidney A. Murray, Jr., Hydroelectric Station, was completed 40 miles south of Vidalia. It was the vision of Mayor Sidney A. Murray, Jr. to harness the power of the Mississippi River and to stabilize energy rates for the citizens of the Town of Vidalia.

The first hydroelectric generating station in the State of Louisiana was developed jointly by the Catalyst-Vidalia Corp. and Dominion Capital, Inc., which formed a partnership, the Louisiana Hydroelectric Limited Partnership, in conjuction with co-licensee, the Town of Vidalia, at a cost of \$534 million.

The 192 megawatt generating station is located just north of the U.S. Corps of Engineers' Old River Control Complex structures. The plant structure was prefabricated at Avondale Shipyards in New Orleans and was floated 208 miles upriver to its final destination.

Up to 170,000 cubic feet per second of water flows through the station's eight massive hydraulic turbines which were fabricated in England and Sweden. Engineers, designers and manufacturing workers from 16 foreign countries and 24 states were involved in the construction of Sidney Murray's dream to create a safe, clean renewable energy resource for the Town of Vidalia and the State of Louisiana.

- Largest prefabricated power plant in the world.
- 192 MW generating station.
- Cost \$354 million.
- Plant structure was prefabricated at Avondale Shipyards in New Orleans and was floated 208 miles upriver to its final destination.
- Up to 170,000 cubic feet per second of water flows through 8 massive hydraulic turbines (which were fabricated in England and Sweden).
- Engineers, designers and manufacturing workers from 16 countries and 24 states were involved in the construction.
- Developed jointly by the Catalyst-Vidalia
 Corporation and Dominion Capital, Inc, which
 formed a partnership, the Louisiana Hydroelectric
 Limited Partnership, in conjunction with co licensee, the Town of Vidalia





- Agrilectric owns and operates a 13 MW facility.
- Located adjacent to a rice mill near Lake Charles.
- Generates green power by burning rice hulls (300 tons per day).
- Built in 1984 and is a Qualifying Facility under PURPA.
- It supplies power to the adjacent rice mill and excess power is sold to the utility at avoided cost.







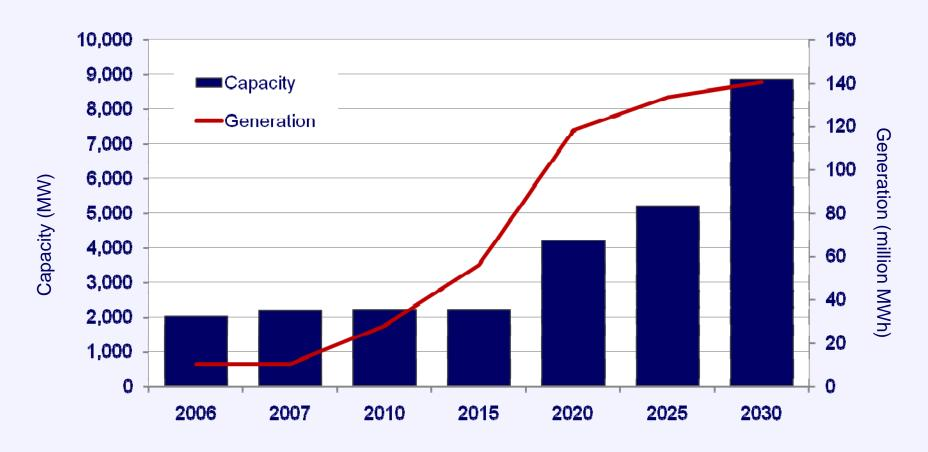
- Located in Lacassine, next to facility that processes sugar cane and sweet sorghum
- Capacity: 22.4 million gallon per year, fuel alcohol
- Startup Target: 2009
- Will be first sugar cane-based ethanol plant in U.S.



Louisiana Renewable Generation Opportunities

Wood Generation Trends: Forecast of U.S. Wood Capacity and Generation

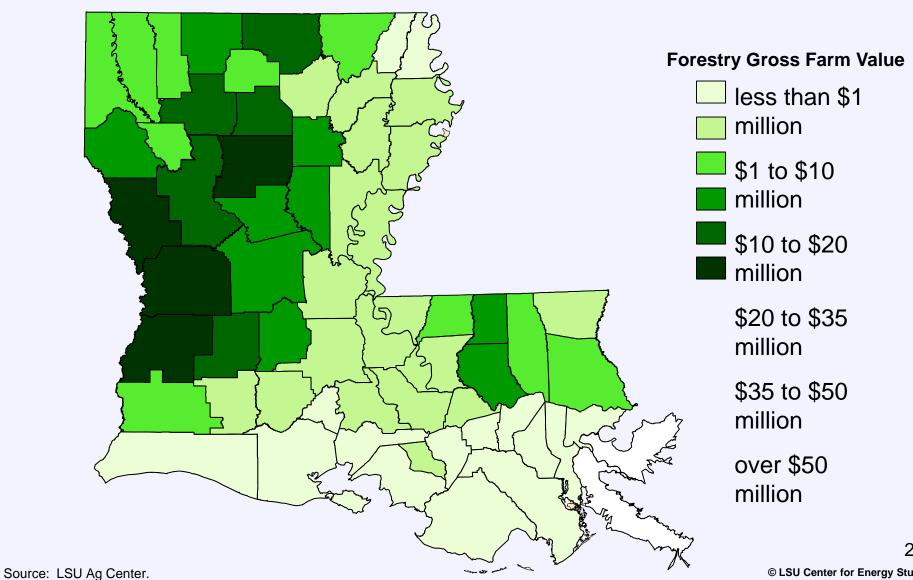
The Department of Energy forecasts wood and energy crops generation to increase by 6.3 percent/year: or an increase of 400 percent between 2010 and 2030.



Note: Includes projections for energy crops after 2012. Also, facilities co-firing biomass with coal are classified as coal facilities and are not included in these estimates.



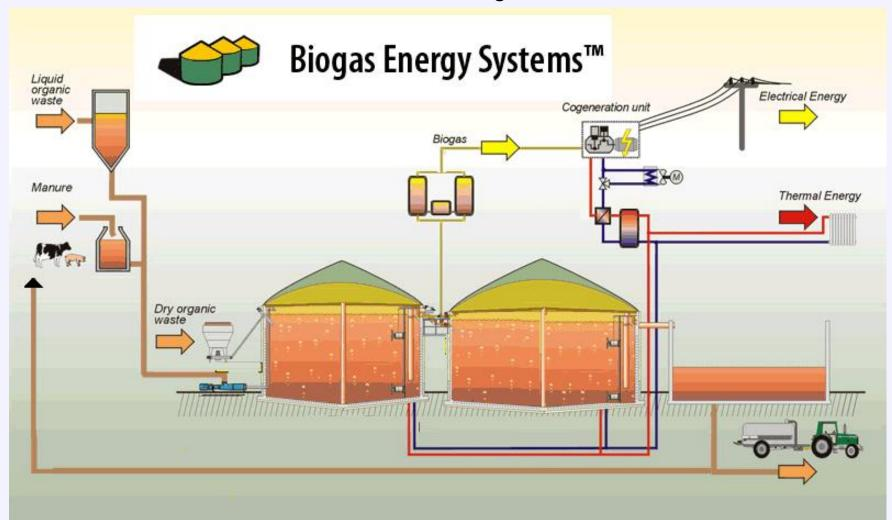
In 2008, the total value of Louisiana forestry production was \$3.3 billion.







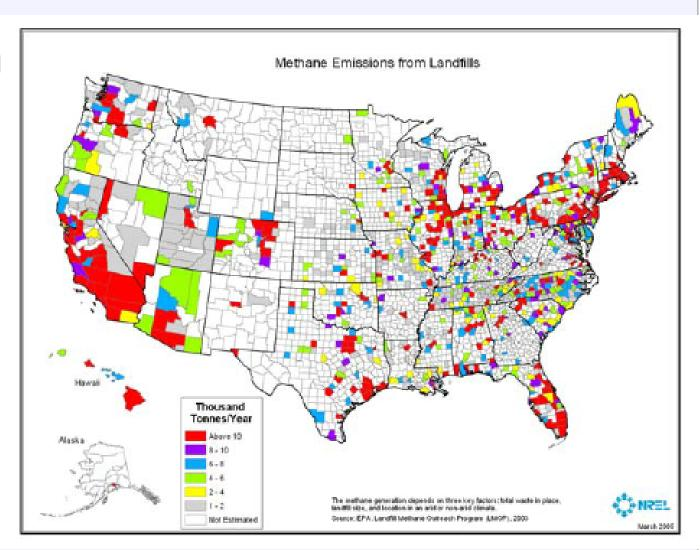
Anaerobic Digestion





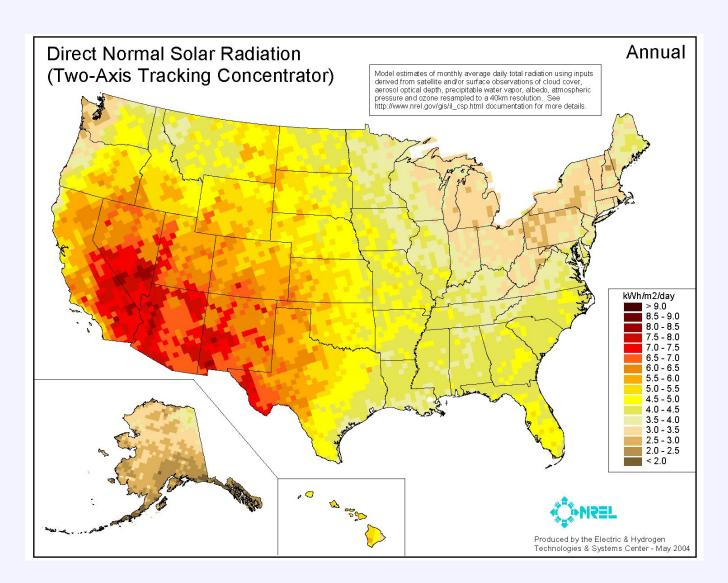


- ➤Three active landfill methane projects in LA.
- ➤ Resource availability for LA estimated at 166,000 tons methane per year (NREL, 2005)









Offshore Wind Development LA Proposed Project

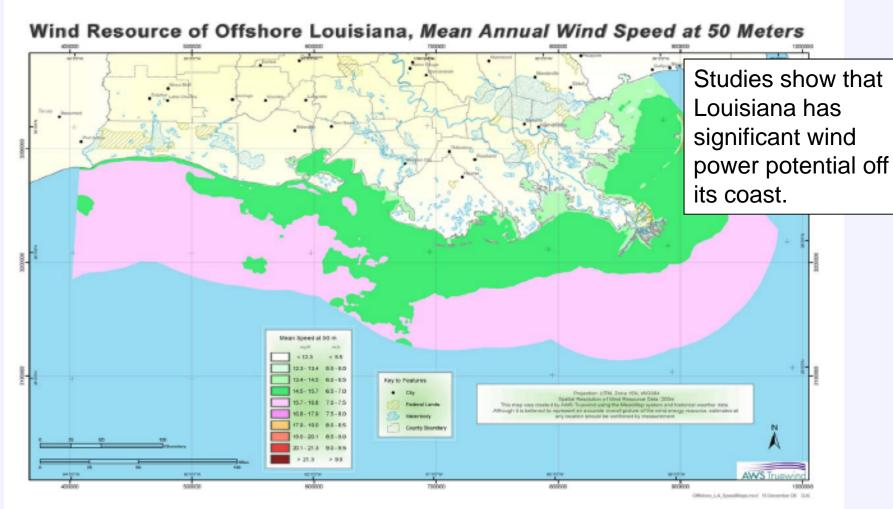



Figure 1. Mean Annual Wind Speed for Offshore Region of Louisiana at 50 m



Offshore Wind Development Deep Water Wind

It is possible that a few of the oil and gas platforms decommissioned in the GOM could be used as Electrical Service Platforms in offshore wind farms or as bases for wind turbines for intra-oil field electrical generation. It seems unlikely that large numbers of platforms will be used for



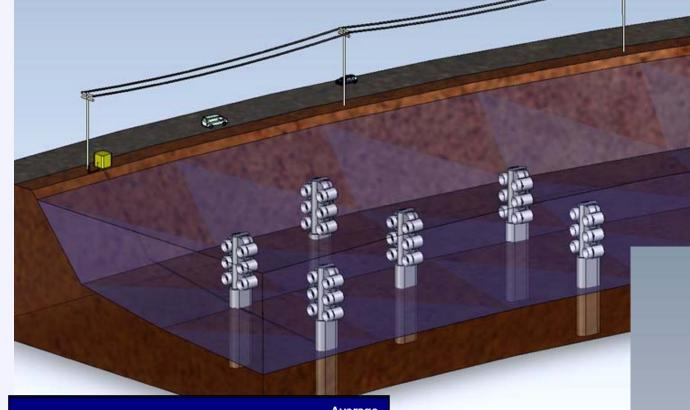
A UK energy company announced that the UK Department of Trade and Industry gave its approval for the development of a deepwater wind farm demonstrator project adjacent to the company's oilfield, 25 kilos off the east coast of Ireland.

In 2007, a comprehensive report to the US Department of Energy by MIT and the NREL was dedicated solely to the modeling of floating wind turbine systems on the US coast.

Source: AWEA



Schematic: River Bend Turbine Configuration



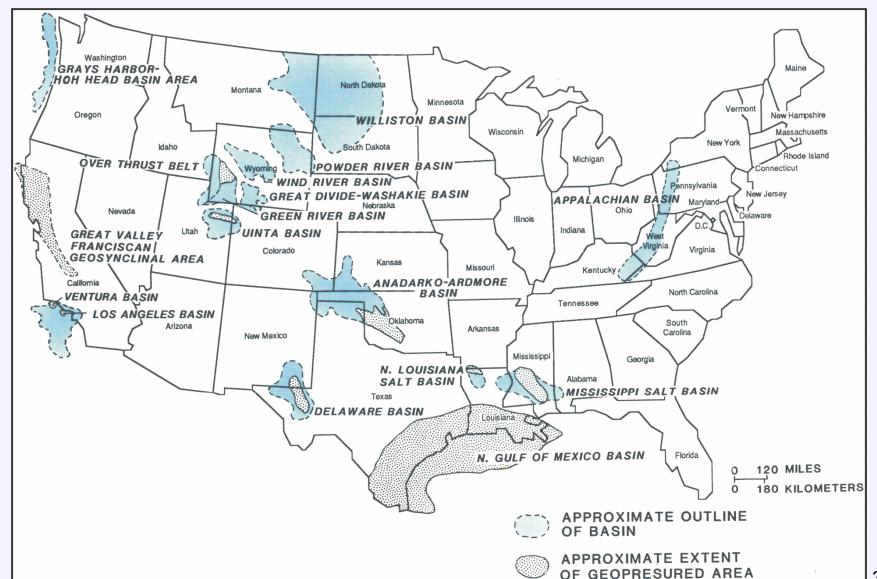
States	Projects	Turbines	Average Capacity (MW)
LA	30	60,650	606.5
LA/MS	6	20,950	209.5
AR/MS	5	22,550	225.5
AR / TN	4	18,100	181.0
TN / MO	2	6,250	62.5
MO / KY	4	13,750	137.5
MO / IL	8	17,100	171.0
Total:	59	159,350	1,593.5

Source: Free Flow Power Corporation.



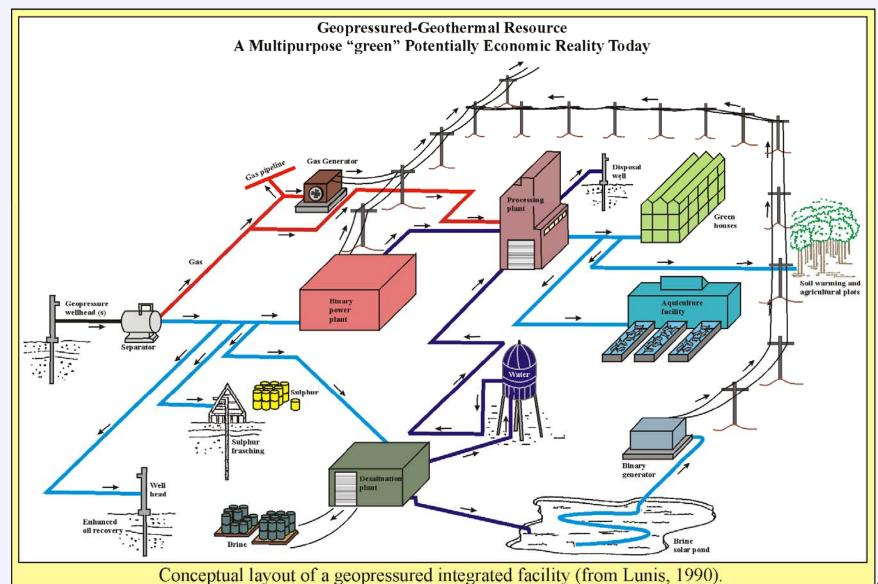
Geopressured basins of the United States (modified after Wallace, 1982)

Center for Energy Studies





Alternative Energy Developments Renewable Energy: Geopressured Geothermal













Increasing generation, cogeneration (efficiency) and end use fuel applications

Natural gas will be needed to back-up intermittent renewable generation applications



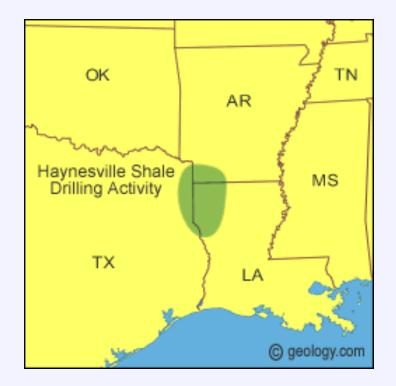








- New areas of production in Louisiana will require additional natural gas transportation and storage infrastructure.
- The area referred to as the Haynesville Shale, is regarded as the 4th largest natural gas field in North America, with the leading exploration company in the play announcing it is projecting the potential of 52 trillion cubic feet of natural gas reserves.





Conclusions



- Outside of unconventional gas, renewable energy is the fastest growing sector of the energy industry and should be for several years to come.
- Considerable national policy momentum for a federal standard.
- No silver bullet for Louisiana, resource base is more "niche" oriented. Considerable unique opportunities with considerable unique challenges.
- Louisiana has as many opportunities for successful renewable energy development as any other state, provided appropriate support mechanisms are in place.
- Louisiana natural gas production will be an important component of national renewable energy development.



Questions, Comments, & Discussion

dismukes@lsu.edu

www.enrg.lsu.edu